

1 9th Edition of International Exhibition on Pre-owned Machinery

Asia's Largest
Pre-owned
Machinery Expo

27 - 29 SEPTEMBER 2025

Bombay Exhibition Centre, Mumbai, India



Supported by



CO-LOCATED SHOWS















The global metal fabrication market is anticipated to expand at a CAGR of around 4% during the forecast period, 2020 – 2026. Increasing demand for metal processing and machining in the emerging economies is expected to drive the market growth.

Developing economies, such as India, China, and Indonesia, among others, along with industrialized countries, such as Japan and South Korea, have assisted the Asia-Pacific (APAC) region to dominate the manufacturing industry, in terms of demand, particularly with the demand for metal fabrication equipment.

In terms of value, the Asia-Pacific market is expected to register a CAGR of 6.7% between 2018 and 2024. Moreover, the increasing demand for metal cutting equipment is expected to increase the demand for metal fabrication equipment over the next few years.

By 2024, the Asia-Pacific market is expected to register a compound annual growth rate (CAGR) of 6.7% in terms of value. Moreover, increasing demand for metal cutting equipment may lead to increased demand for metal fabrication equipment over the next few years.

The Indian Metal Treatment Chemical Market is projected to reach USD 378.4 million by 2023

India's Industrial Laser Market is likely to reach

INR 18.18 trillion by 2026 at a CAGR of 18.2%

India Industrial Robotics Market CAGR is expected to be 13% during the forecast period and the market size is expected to reach nearly US\$ 9.02 Bn. by 2027









UMEX has been well connected to the European market through its partnerships and has delivered successful shows. Hyve India Private Limited in co-operation with MTI (Machinery Trade International), an international magazine on pre-owned machines, are once again all set to bringing together leading players of the industry from across the globe.

The event has already seen 16 successful editions and is primarily targeted at machine-tool, metalworking, construction, paper manufacturing, textile, and printing industries. It is designed to provide a consistent channel of communication to members of these industries by bringing them together under one roof to share their knowledge and expertise with fellow industry members during discussions on the latest products and technology, market trends, policies, codes and standards facing these industries today.

Exhibitor Profile

Metal and Metal Working Machinery

Machine Tools

Construction Machinery

Textile Machinery

Printing and Paper Processing Machinery

Wood Working Machinery

Packaging Machinery

Food Processing Machinery

Motive Power Engineering

Robotics and Automation

Earth Moving Equipments

Farm Equipments

Electro- Discharge Machinery

Measurement and Testing Equipments

Power Plant Equipments

Water Disposal and Recycling Equipments

Agricultural Machinery

*The List is non-exhaustive





Visitor Profile

Automotive

Auto components

Defence

Aerospace

Railways

Earth moving equipment

Farm equipment

Electrical & Electronics

Printing machinery

Textile machinery

Food processing equipment

Industrial machinery

Agricultural machinery

Plastics

Computer peripherals

Pumps and Diesel engine industry

Job Profile

Policy Makers

CEOs, Senior Executives
General Managers Plant Head
Procurement Heads
Purchase Managers
R&D Heads
Production Managers
Quality Assurance Managers
Welding Heads
Welding Engineers
Design Engineers
Material Manager
Maintenance Managers
Factory Managers
Consultants














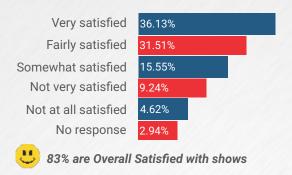
^{*}The list is non exhaustive

Visitor Facts

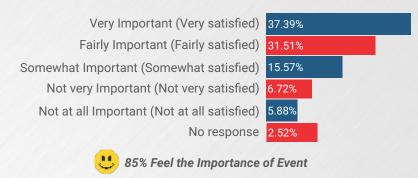




OVERALL SATISFACTION



IMPORTANCE OF THE EVENT



LIKELIHOOD TO RETURN TO ATTEND

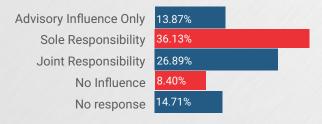


NET PROMOTER SCORE 20

Promoters (Rating range 9 and 10)	50.42%
Passives (Rating range 7 and 8)	19.33%
Detractors (Rating range 0 to 6)	30.25%



OVERALL PURCHASE RESPONSIBILITY



77% have Overall Purchase Responsibility

NUMBER OF PREVIOUS EXHIBITS





88% No. of previous visits

Exhibitor Facts



OVERALL SATISFACTION

Very satisfied 24.14%
Fairly satisfied 46.55%
Somewhat satisfied 17.24%
Not very satisfied 10.34%
Not at all satisfied No Response 0.00%



88% are Overall Satisfied with shows

IMPORTANCE OF THE EVENT

Very satisfied 22.98%
Fairly satisfied 34.48%

Somewhat satisfied 48.28%

Not very satisfied 0.00%

Not at all satisfied 1.72%

No Response 0.00%



98% Feel the Importance of Event

LIKELIHOOD TO RETURN NEXT YEAR

Definitely will 34.48%
Probably will 31.03%
Might / Unsure 29.31%
Probably not 3.45%
Definitely not 1.72%
No Response 0.00%



95% are likely to return for next edition.

OVERALL RETURN ON INVESTMENT

Excellent 10.34%
Good 41.38%
Average 36.21%
Poor 3.45%
Very poor 0.00%
No Response 8.62%



NET EASY SCORE 72

Easy 77.59%

Don't Know (No response) 17.24%

Difficult 5.17%

NET PROMOTER SCORE 22

Detractors (Rating range 0 to 6) 24.14%

Passives (Rating range 7 and 8) 27.59%

Promoters (Rating range 9 and 10) 46.55%









for EXHIBITOR

Showcase your latest machinery, technology, products and services to highly focused trade visitors, trade media and trade delegations

One to One interaction with the industry professionals Brand building with the industry and end users Explore new business and investment opportunities

for SPONSOR

Enhance your leadership status

Educate and inspire a targeted audience with your products and services

Raise brand awareness and create preference to a targeted audience

Build leadership status in the industry

for VISITOR

- Explore the latest technology, machinery and services available in the market
- Explore availability of raw materials and suppliers
- Networking platform to connect with leading industry players
- Unparalleled opportunity for business tie-ups

and Much More to Explore...

Hyve India Pvt Ltd

We are Hyve - We create unmissable events, where people from all corners of the globe connect, learn & inspire, sharing extraordinary moments, advancing businesses and helping to shape industries. Our vision is to create the world's leading portfolio of content-driven, mustattend events delivering an outstanding experience and return on investment for our customers. This vision sits at the heart of everything we do and informs every decision we make.

We work across various industry sectors including, Engineering, Metal, Machinery, Paper, Packaging, Pro Sound & Light Roofing, Tools, Tissue and more across India & beyond.

Contact Us

New Delhi

Hyve India Private Limited
(CIN. U92490DL2004PTC124343)
503, 5th Floor, Mercantile House, 15, KG Marg,
Connaught Place, New Delhi-110001, INDIA
Email: ed.india@hyve.group
Website: india.hyve.group, www.hyve.group

Chennai Office

Hyve India Private Limited
Workflo by OYO, Greeta Towers 99
Industrial Estate Perungudi Phase 1
Old Mahabalipuram Road
Chennai, Tamil Nadu – 600096, INDIA